


### TOYOTA BETTER HYBRID HAPPY TRUST TOGETHER YOU

Every day we look ahead, move forward, evolve. Our passion is always to delight – with a vehicle that exceeds expectations, thrills, excites, reassures and delivers better for today's way of life. Take us for granted.







#### CONTENTS

6 COMFORT 8 VERSATILITY 10 FEATURES

12 ENGINES 14 SAFETY 16 GRADES

22 COLOURS, WHEELS, TRIMS 24 SPECIFICATIONS 28 EQUIPMENT

34 START YOUR IMPOSSIBLE **36 TOYOTA PROFESSIONAL** & PEACE OF MIND

# A SMOOTH DRIVE EQUIPPED FOR AN EASY LIFE

The Proace Verso continues our history of versatile people carriers, by offering spacious travel and practical solutions for the most active lifestyles.



### SIT BACK AND RELAX

The Proace Verso's comfortable, high-quality cabin equipped with the latest technology makes the longest journeys pass by with ease.

Whether it's keeping your business moving or your family entertained, the Proace Verso makes every journey supremely comfortable. Enjoy a driving experience that soothes with supportive seats, a supple ride and hushed noise levels. With keen attention to detail, the Proace Verso treats you to a superior driving position, thoughtful ergonomics and a high level of standard specification.

If it's the finer things in life you covet, the VIP grade has it all: luxurious massaging leather front seats, second-row captain seats, rail-mounted seats and rear passenger lounge table, privacy glass, large colour touchscreen and upgraded central combination meters. Quality that's a match for any VIP guest or red carpet occasion.



Family and VIP grades feature a highresolution Pro-Touch multimedia system with navigation system, complete with Connected Services for 10 years. Features include: real-time traffic, TomTom places, weather, parking, fuel prices and danger zone (speed camera) alerts, as well as the convenience of Bluetooth® calls and multimedia







### SPACE THAT ADAPTS TO YOU

Accommodating, versatile and comfortable: the Proace Verso has practical solutions for the most active of lifestyles.

Life's made easy whatever the situation in Proace Verso thanks to smart solutions that provide impressive versatility for larger loads and maximum practicality for your passengers. Folding seats (which come with upright folding on Family grade) and rail seats\* (that can be repositioned or removed completely) allow you to configure the load area exactly how you need it, while convenient fold-up tables\*<sup>§</sup> let passengers settle back to work, rest or play.



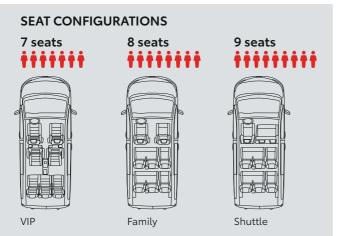
Enjoy flexible luggage space or increased legroom with sliding and removable rail seats, standard on Family and VIP grades.



Your passengers can relax, entertain or work in comfortable surroundings thanks to a rail-mounted rear passenger lounge table§.



For when you need to carry even more luggage than normal, the upright folding seats – standard from Shuttle grade – can be tipped so you can utilise every inch of available loading space.



<sup>\*</sup> Not available on Shuttle grade.

<sup>§</sup> Standard on VIP grade.



### Thoughtful features and innovative technology combine to make life easier and your drives comfortable and safe.

The Proace Verso is guaranteed to impress with a suite of advanced features. A panoramic glass roof\*, an opening tailgate rear window<sup>§</sup> and a motorised sliding door<sup>§</sup> provide thoughtful features that you'll wonder how you lived without. Together with a high standard specification, you'll be able to appreciate a new level of refinement on your journeys.

Enjoy a real helping hand when you need it most with the handsfree motorised sliding door which operates by simply waving your foot underneath the rear bumper for impressive convenience.

Model shown: VIP grade

### CONVENIENCE YOU'LL REALLY APPRECIATE



The Toyota Skyview®\* adds an even more premium feel to the interior. This large panoramic glass roof brightens the cabin with warm, natural light.



Proace Verso's motorised sliding doors<sup>o</sup> are activated by a simple pull on the exterior or interior door handles. This function can also be activated via buttons on your key-fob, dashboard and B-pillar or you can simply wave your foot beneath the rear bumper; entering or exiting the rear seats has never been so easy.



An opening tailgate rear window – a standard feature on Family and VIP grades – offers quick and easy access to the luggage compartment without needing to open the tailgate.



<sup>\*</sup> Standard on VIP grade. Optional on Family grade as part of the Premium Pack.

<sup>§</sup> Standard on Family and VIP grades.

### FUEL-SAVING POWER

Advanced diesel engines and smooth transmissions combine cost-saving fuel efficiency with great driveability.

With a complete line-up of advanced diesel engines and smooth transmissions, the Proace Verso gives you power to match its load-lugging ability and fuel efficiency that you'll appreciate at the pumps. With its responsive 2.0 litre diesel engine, and a choice of 6-speed manual or 8-speed automatic transmission, this powertrain can cope with every demand. By incorporating start and stop technology across the range, the Proace Verso offers impressive fuel economy and  $CO_2$  emissions from 185 g/km\*.



<sup>\*</sup> Combined cycle.



#### DIESEL 2.0 Diesel 6-Speed Manual

Power

140 DIN hp

Fuel consumption\*

39.2-40.4 mpg

CO<sub>2</sub> emissions\*

185-188 g/km

Acceleration (0–62 mph)

13.0 seconds

Available on

Shuttle, Family

### DIESEL 2.0 Diesel 8-Speed Automatic

Power

180 DIN hp

Fuel consumption\*

38.2-39.8 mpg

CO<sub>2</sub> emissions\*

186-193 g/km

Acceleration (0–62 mph)

8.8 seconds

Available on

Family, VIP





### SAFETY COMES FIRST

A range of advanced safety features helps to keep you and your passengers out of harm's way.

When business or family life takes you on the road every day, you want to know that you're travelling in safe hands. With Toyota Safety Sense\* in the Proace Verso, you're doing just that. The wide range of innovative Toyota Safety Sense systems include:

- Adaptive Cruise Control<sup>§</sup>
- Colour TFT multi-information display
- Pre-Collision System with Pedestrian Detection
- Dashboard storage

Combining all these features with a 5-star Euro NCAP safety rating makes the Proace Verso a safe place to spend a busy working day.

#### Extra TSS on VIP ONLY

- Blind spot Monitor (BSM)
- Driver Attention Alert
- Automatic High beam (AHB)
- Lane Departure Alert (LDA)
- Road Sign Assist (RSA)

**All active safety technologies** are intended to be back-up systems only and are not a substitute for safe and attentive driving. The functionality of these systems may be impacted by driving conditions. Further information is available from your local Toyota Centre.

<sup>\*</sup> Standard on Family and VIP grades. Optional on Shuttle grade.

<sup>§</sup> The Adaptive Cruise Control system is able to reduce its speed to 12 mph, acting only on the accelerator. There is no active braking action.

### PROACE VERSO SHUTTLE

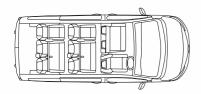
#### Main features

- 9-seat configuration
- 16" Steel wheels with wheel caps (5-triple-spoke)
- 7" Pro Touch® multimedia system with Smartphone integration incl Apple CarPlay & Android Auto™, and Go Navigation
- Rear parking sensors
- Automatic air conditioning
- Multi-function roof (rear A/C)
- Automatic headlights
- Automatic wipers
- Auto-dimming rear-view mirror
- Fabric seats
- Automatic power windows
- Heated power retractable door mirrors
- Coloured bumpers, mirrors and handles
- Front fog lights
- Cornering lights



#### **Seating capacity**

Available in Medium and Long.



#### Options

- Toyota Safety Sense: Pre-Collision System with Pedestrian Detection, Adaptive Cruise Control and Upper dashboard storage with cover
- Essential Protection Pack



Apple CarPlay is a trademark of Apple Inc.

# SHUTTLE







### PROACE VERSO FAMILY

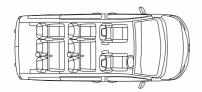
#### Main features (additional to Shuttle)

- 8-seat configuration
- 17" Machined-face Alloy wheels (5-double-spoke)
- Smart Entry and Push-Button Start
- Toyota Safety Sense
- Rear sunshade curtains
- Flight/fold out tables
- Heated front seats
- Carpeted floor and mats
- Coloured door handles with chrome inserts
- Glazed, heated tailgate with opening window



#### **Seating capacity**

Available in Medium.



8 seats

#### **Options**

- Premium Pack: Leather seats, Electric
  Driver & Passenger heated seats adjust
  with lumbar support and massage
  function, Toyota Skyview® Panoramic roof
  and JBL® Premium Sound System
- Essential Protection Pack
- Rear parking sensors



# FAMILY









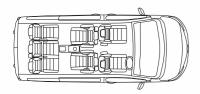
### PROACE VERSO VIP

#### Main features (additional to Family)

- 7-seat configuration
- Enhanced TSS features (Blind spot Monitor (BSM), Driver Attention Alert, Automatic High beam (AHB), Lane Departure Alert (LDA), Road Sign Assist (RSA), Panoramic View Monitor (PVM) & Reversing Camera)
- 2nd row captain chairs with 180° rotation
- Toyota Skyview® Panoramic roof
- JBL® Premium Sound System
- Heated leather electrically adjustable front seats (including height adjust and lumbar support and massage function)
- LED daytime running lights
- Xenon headlights
- Lounge table on rails
- Kick-activated motorised sliding side doors
- Headlight cleaners

#### **Seating capacity**

Available in Long.



7 seats ######



#### **Options**

- Essential Protection Pack
- Rear parking sensors









### COMPLETE YOUR LOOK



**EPR Icy White** 



EVL Falcon Grey\*



**NEU Grey Limestone\*** 



KTV Black Opal



KCM Rich Oak\*



**KCA Silver Shadow\*** 



KHK Ember Orange\*

<sup>\*</sup> Metallic paint.



16" Steel wheels with wheel caps (5-triple-spoke) Standard on Shuttle



17" Machined-face Alloy wheels (5-double-spoke) Standard on Family and VIP



Dark Grey Fabric Standard on Shuttle





Standard on VIP and optional on Family (as part of the Premium Pack)

### **SPECIFICATIONS**

**ENVIRONMENTAL PERFORMANCE** 

Diesel

2.0 Diesel (140 DIN hp)

6-Speed Manual

Diesel

2.0 Diesel (180 DIN hp)

8-Speed Automatic

	•	-
Wheels	16" / 17"	17"
Combined (mpg)	39.2-39.8* / 39.8-40.4§	38.2 / 39.80
Fuel tank capacity (l)	69	69
CO <sub>2</sub> combined (g/km)	186-188* / 185§	186-187º / 193**
Euro class	EURO 6	EURO 6
Carbon Monoxide, CO (mg/km)	169.2	109.8
Hydrocarbons, THC & Nitrogen Oxides, NOx (mg/km)	34.0	40.9
Nitrogen Oxides, NOx (mg/km)	31.7	33.5
Sound level drive by (dB(A))	71.0	70.0

Quoted mpg and  $CO_2$ : Figures are provided for comparability purposes; only compare fuel consumption and  $CO_2$  figures with other cars tested to the same technical procedures. These figures may not reflect real-life driving results. All vehicles are certified according to the World Harmonised Light Vehicle Test Procedure (WLTP).  $CO_2$  figures (and hence car tax and recommended 'on the road' prices) may differ from information printed before 1 April 2020, due to a change in the official method of calculation. This date may change, please visit www.vehicle-certification- agency.gov.uk/fcb/wltp.asp for the latest information. Please contact your local Toyota Centre for further information.

#### **ENGINE**

Engine code	4WZ-FTV	4WZ-FHV
Number of cylinders	4, in line	4, in line
Valve mechanism	16-valve DOHC, belt driven	16-valve DOHC
Displacement (cc)	1997	1997
Bore x stroke (mm x mm)	85 x 88	85 x 88
Compression ratio	16.7:1	16.7:1
Maximum torque (Nm@rpm)	340/2500	400/2500
Maximum output (DIN hp)	140	177
Maximum output (kW@rpm)	106@3750	130@3750

<sup>\*</sup> Shuttle Medium and Long.

<sup>§</sup> Family Medium.

<sup>&</sup>lt;sup>⁰</sup> Family L1.

<sup>\*\*</sup> VIP.

TRANSMISSION	2.0 Diesel (140 DIN hp) 6-Speed Manual	2.0 Diesel (180 DIN hp) 8-Speed Automatic
Transmission type	Manual	Automatic
Gear 1	7.54	8.21
Gear 2	14.39	14.24
Gear 3	23.54	22.11
Gear 4	33.42	30.37
Gear 5	41.73	36.70
Gear 6	50.76	45.32
Gear 7	_	56.60
Gear 8	_	67.33

Diesel

#### **PERFORMANCE**

Maximum speed (mph)	114	114
Acceleration 0–62 mph (secs)	13.0	8.8

#### **SUSPENSION**

Front	Pseudo MacPherson with anti-roll bar	Pseudo MacPherson with anti-roll bar
Rear	Oblique wishbone trailing arms	Oblique wishbone trailing arms

#### **BRAKES**

Front	Ventilated disc	Ventilated disc
Rear	Disc	Disc

LOAD CAPACITY	Me	dium	Lo	ng
Number of seats	Shuttle – 9 seats	Family – 8 seats	Shuttle – 9 seats	VIP – 7 seats
Boot capacity, length (mm)	608	627	958	977
Boot capacity, max width (mm)	1618	1618	1618	1618
Boot volume to top of seat back (l)	550	640	980	1060
Boot volume to roof (l)	700	900	1300	1500

### **SPECIFICATIONS**

IMENSIONS Medium		edium		Long	
	2.0 Diesel (140 hp) 6-Speed Manual	2.0 Diesel (180 hp) 8-Speed Automatic	2.0 Diesel (140 hp) 6-Speed Manual	2.0 Diesel (180 hp) 8-Speed Automatic	
Overall exterior length (mm)	4959	4959	5309	5309	
Overall exterior width (mm)	1920	1920	1920	1920	
Overall exterior height (mm)	1910	1910	1910	1910	
Wheelbase (mm)	3275	3275	3275	3275	
Front track width (mm)	1630	1630	1630	1630	
Rear track width (mm)	1618	1618	1618	1618	
Front overhang (mm)	881	881	881	881	
Rear overhang (mm)	803	803	1153	1153	
Ground clearance (mm)	150	150	150	150	
Turning circle between kerbs (m)	12.4	12.4	12.4	12.4	
Turning circle between walls (m)	12.9	12.9	12.9	12.9	
Sliding side door height (mm)	1181	1181	1181	1181	
Sliding side door width (mm)	933	933	933	933	
Rear door height (mm)	1181	1181	1181	1181	
Rear door width (mm)	1212	1212	1212	1212	
Interior length (mm)	3161	3161	3511	3511	
Interior width (mm)	1515	1515	1515	1515	
Interior height (mm)	1397	1397	1397	1397	

WEIGHTS	М	edium	Long		
	2.0 Diesel (140 hp) 6-Speed Manual	2.0 Diesel (180 hp) 8-Speed Automatic	2.0 Diesel (140 hp) 6-Speed Manual	2.0 Diesel (180 hp) 8-Speed Automatic	
Gross vehicle weight – total (kg)	2800/2740*	2770	2800	3000	
Kerb weight (kg)	1644/1630*	1655	1611	1913	
Payload (kg)	1000	1000	1000	1000	
Maximum trailer weight – braked (kg)	2300	2000	2300	2000	

WEIGHTS	Med	dium	Long		
	2.0 Diesel (140 hp) 6-Speed Manual	2.0 Diesel (180 hp) 8-Speed Automatic	2.0 Diesel (140 hp) 6-Speed Manual	2.0 Diesel (180 hp) 8-Speed Automatic	
Maximum trailer weight – unbraked (kg)	750	750	750	750	
Gross train weight – total (kg)	4700/4640*	4370	5000	4600	
Front axle plated mass (kg)	1500	1500	1500	1500	
Rear axle plated mass (kg)	1500	1500	1500	1500	

ALLOY WHEELS	Shuttle	Family	VIP
16" steel wheels with wheel caps (5-triple-spoke)	•	_	-
17" machined-face alloy wheels (5-double-spoke)	_	•	•
Full-size spare wheel	•	•	•







1910 mm

### **EQUIPMENT**

EXTERIOR STYLING	Shuttle	Family	VIP
Body-coloured door handles	•	•	•
Black door mirrors	•	•	•
Body-coloured front bumper	•	•	•
Body-coloured rear bumper	•	•	•*
Silver surrounds on front fog lamps	•	•	•
Chrome decoration on door handles	_	•	•
Midnight tinted (70%) privacy glass on rear windows	•	•	-
Limo tinted (90%) privacy glass on rear windows	_	_	•

#### **EXTERIOR COMFORT**

Smart Entry & Push button Start	_	•	•
Kick-activated electric sliding side door	_	_	•
Toyota Skyview® panoramic roof	_	O§	•
Auto headlights	•	•	•
Auto wipers	•	•	•
Power retractable door mirrors	•	•	•
Two sliding side doors	•	•	•
Two fixed side windows	•	••	•
Rear tailgate	•	•	•
Fixed window on rear tailgate	•	_	_
Opening window on rear tailgate	_	•	•
Headlight cut-off reminder	•	•	•
Power-adjustable heated door mirrors	•	•	•
Remote door lock	•	•	•

INTERIOR STYLING	Shuttle	Family	VIP
Leather steering wheel	_	•	•
Silver front door insert	•	_	•
Silver insert on lower passenger dashboard	•	_	•
Brown front door insert	_	•	_
Brown insert on lower passenger dashboard	_	•	_
Silver interior door handles	•	•	•

#### INTERIOR COMFORT

Power-sliding, reclining & height-adjustable driver's and front passenger seats	_	O§	•
Heated driver's and front passenger seats	_	O <sup>§</sup>	•
Massage function on front seats	_	O <sup>§</sup>	•
2nd row 3-seat rear bench	•	•	-
2nd manual sunshades	_	•	•
2nd row captain chairs with 180° rotation	_	_	•
1/3 : 2/3 split-folding 2nd row rear seats	•	•	-
1/3 : 2/3 split-folding 3rd row rear seats	•	•	•
Automatic air conditioning	•	•	•
Rear passenger air conditioning	•	•	•
Coloured TFT multi-information display	_	•	•
Auto-dimming rear view mirror	•	•	•
Cruise Control switch on steering wheel	•	•	•
Conversation/child mirror	_	•	-
Power child safety door lock	•	•	•

<sup>● =</sup> Standard

<sup>0 =</sup> Optional

<sup>– =</sup> Not available

<sup>\*</sup> On Long-length vehicles, the rear bumper is only half body-coloured.

<sup>§</sup> Optional as part of Premium Pack.

Optional as part of Toyota Safety Sense.

### **EQUIPMENT**

INTERIOR COMFORT	Shuttle	Family	VIP
Analogue speedometer (mph)	•	•	•
Analogue tachometer	•	•	•
Driver's seat armrest	•	•	•
Front passenger seat armrest	_	•	•
2-seater front passenger bench	•	_	_
Individual front passenger seat	_	•	•
Adjustable lumbar support on driver's seat	•	•	•
Adjustable lumbar support on front passenger seat	_	0*	•
Forward tilting and upright folding 2nd row rear seats	•	_	_
2nd row removable rail seats/bench	_	•	•
Sliding and reclining 2nd row rear seats	_	•	•
Forward tilting and upright folding 3rd row rear seats	•	_	_
3rd row removable rail seats	_	•	•
Sliding 3rd row rear seats	_	•	•
Front power windows	•	•	•
Auto up & down function on all power windows	•	•	•
Rear window wiper	•	•	•
Rear window defogger	•	•	•
1st / 2nd / 3rd row 12V power outlet	•	•	•
Power door lock	•	•	•
220v Rear power socket	_	•	•

STORAGE	Shuttle	Family	VIP
Rear passenger fold up tables	_	•	•
Front passenger under-bench storage	•	-	_
Front cup holders	•	•	•
Plastic floor trim	•	_	_
Carpet floor trim	-	•	•
Parcel shelf	_	•	•

#### MULTIMEDIA

Bluetooth® connectivity	•	•	•
7" Pro Touch® multimedia system with Smartphone integration incl Apple CarPlay & Android Auto™, and Go Navigation	•	•	•
Digital Audio Broadcast (DAB)	•	•	•
JBL® Premium Sound System	_	0*	•
8 speakers	•	•	_
9 speakers	_	0*	•
Aux-in connector	•	•	•
USB connector	•	•	•

<sup>• =</sup> Standard

<sup>0 =</sup> Optional

<sup>– =</sup> Not available

<sup>\*</sup> Optional as part of Premium Pack.

### **EQUIPMENT**

SAFETY	Shuttle	Family	VIP
ISOFIX seat fixing	•	•	•
Front parking sensors	-	-	•
Rear parking sensors	•	•	•
Front passenger airbag on/off switch	•	•	•
Multi-reflector halogen headlights	•	•	_
Xenon headlights with cleaners	_	_	•
Front fog lights	•	•	•
Cornering lights	•	•	•
Cruise Control	•	_	_
Adaptive Cruise Control	0*	•	•
5-Star Euro NCAP safety rating	•	•	•
Lane Departure Alert (LDA)	_	_	•
Panoramic View Monitor (PVM)	_	_	•
Pre-Collision System with Pedestrian Detection	0*	•	•
Vehicle Stability Control (VSC)	•	•	•
Hill-start Assist Control (HAC)	•	•	•
Anti-lock Braking System (ABS) with Electronic Brake force Distribution (EBD)	•	•	•
Reversing Camera	_	_	•

SAFETY	Shuttle	Family	VIP
Road Sign Assist	_	_	•
Airbags	•	•	•
Tyre Pressure Warning System (TPWS)	•	•	•
Intrusion alarm	•	•	•
Motion sensor alarm	•	•	•
Anti-tamper alarm	•	•	•
Adjustable Speed Limiter (ASL)	•	•	•

#### PERFORMANCE, TRANSPORT & PROTECTION

Body-coloured protection moulding on side doors	•	•	•
Stop/Start engine	•	•	•

#### **PACKS**

Toyota Safety Sense: Pre-Collision System with Pedestrian Detection, Adaptive Cruise Control & Upper dashboard storage with cover	0	•	•
Premium Pack: Leather seats, Electric Driver & Passenger heated seats adjust with lumbar support and massage function, Toyota Skyview® Panoramic roof & JBL® Premium Sound System	_	0	•

<sup>● =</sup> Standard

<sup>0 =</sup> Optional

<sup>– =</sup> Not available

<sup>\*</sup> Optional as part of Toyota Safety Sense.

## INSPIRING THE WORLD TO MOVE

Over 85 years of innovation have brought us our greatest mission yet: giving the freedom of movement to humankind. That's why Toyota is the Worldwide Official Mobility Partner of the International Olympic Committee and the International Paralympic Committee and proud partner of Team GB and Paralympics GB.

We are committed to making movement better for everyone, whether that be across a country, a city or across a room, because when you are free to move, anything is possible.

### IMPOSSIBLE










Worldwide Paralympic Partner





### TOYOTA PROFESSIONAL

Toyota know that your business is more than just a business, which is why we have created a range of commercial vehicles you can trust. Choose from our Proace City, Proace, Land Cruiser Commercial or the legendary Hilux and put your business in safe hands. Our dedicated Toyota Professional Centres are on hand to keep you moving. With highly trained technicians and a comprehensive range of services built around you, Toyota Professional offers you the back-up you need for total peace of mind.



#### **MOBILE OFFICE**

Should you need to bring your van in for a service, we have all the facilities on hand to make your visit a productive one, with free wi-fi, coffee, and a free wash and vac to top it all off.



#### **FIVE YEARS' ROADSIDE ASSISTANCE**

It's reassuring to know that you are never alone: we provide 5 years' free roadside assistance as standard on all of our new commercial vehicles.



#### SERVICE AT YOUR CONVENIENCE

To help you plan your time efficiently, we will offer you a service slot within 7 days of requesting one.



## YOUR COMPLETE PEACE OF MIND WITH TOYOTA

#### **TOYOTA RELAX**

#### Up to 10 Years (100,000 mile) Toyota warranty

Every new Toyota is eligible to be covered by up to 10 years' manufacturer warranty through Toyota Relax. This is provided through an initial 3 years manufacturer warranty that can be extended with regular servicing at a Toyota dealer. 24 months warranty is included with every Proace Service, up to 100,000 miles or 10 years, whichever comes first, giving you a chance to relax in the knowledge that you and your vehicle are in safe hands. Terms and conditions apply. For full details, please ask your official Toyota Centre or visit toyota.co.uk/relax

#### LOW MAINTENANCE COSTS

All Toyota vehicles are designed and engineered to minimise your maintenance costs.

#### **GENUINE PARTS**

Providing the reassurance of Toyota quality, only genuine and approved components are used on your vehicle.

#### ADDED SECURITY

Toyota's comprehensive security system withstands the insurance industry's rigorous 5-minute attack test.

#### **GENUINE ACCESSORIES**

Toyota accessories are designed and manufactured with the same care, quality and attention to detail as Toyota vehicles. All accessories are covered by a 3-year warranty when purchased together with the vehicle\*.

For more information on peace of mind visit: www.toyota.co.uk/business-customers/toyota-professional

<sup>\*</sup> Check with your retailer for specific warranty details.



### PROACE VERSO. A SMOOTH DRIVE EQUIPPED FOR AN EASY LIFE.

www.toyota.co.uk/proaceverso

While every effort is made to reproduce accurate information, we reserve the right to change specifications, equipment and availability without prior notice. This brochure cannot be regarded as infallible (some of the vehicles shown may not be to exact UK specification), and as such does not constitute an offer for sale of any particular vehicle or specification. For the latest specification and availability, we ask that you contact your local Toyota Centre. Vehicle body colours may differ slightly from the printed images in this brochure.

Quoted mpg and CO<sub>2</sub>: Figures are provided for comparability purposes; only compare fuel consumption and CO<sub>2</sub> figures with other cars tested to the same technical procedures. These figures may not reflect real-life driving results. Fuel consumption and CO<sub>2</sub> produced varies significantly depending on a number of factors, including the accessories fitted (post-registration), driving style, conditions, speed and vehicle load. All models and grades are certified according to the World Harmonised Light Vehicle Test Procedure (WLTP). All mpg and CO<sub>2</sub> figures quoted are full WLTP figures. The official CO<sub>2</sub> figures for vehicles changed as from 6 April 2020, due to a change in the official method of calculation. CO<sub>2</sub> figures are used in the calculation of Vehicle Excise Duty (car tax) for new cars during their first year of registration. As a result, all CO<sub>2</sub> figures, car tax and 'on the road' prices for new vehicles, which were provided or displayed prior to 6 April 2020, may now have changed for vehicles which were not registered before that date. These dates may change, please visit www.vehicle-certification-agency.gov.uk/fcb/wltp.asp for the latest information.

Please contact your local Toyota Centre for further information.

The use of the term 'Toyota Accessories' should not be taken to imply that the products on the accessory pages are actually manufactured by the Toyota Motor Corporation or Toyota (GB) PLC. Toyota (GB) PLC is continually updating and changing specifications of accessories and reserves the right to do so at any time without prior notice.

© 2022 by Toyota Motor Europe NV/SA ('TME'). No part of this publication may in any way be reproduced without the prior written approval of Toyota (GB) PLC.



