





FOR MORE THAN HALF A CENTURY HILUX HAS UNRELENTINGLY POWERED PEOPLE TO THE MOST REMOTE LOCATIONS ON THE PLANET, TACKLING EVERY KIND OF TERRAIN, OVERCOMING ANY KIND OF OBSTACLE. THE HILUX BRINGS MORE POWER AND EVEN TOUGHER DESIGN TO THIS LEGENDARY VEHICLE. TESTED TO THE EXTREME, IT'S INVINCIBLE BY NAME AND INVINCIBLE BY NATURE. HILUX, THE WORLD'S TOUGHEST ICON, SINCE 1968.

DISCOVER THE WORLD'S BEST-SELLING PICK-UP.

THE NEW TOYOTA HILUX INVINCIBLE

Engine & Drive

Design

Durability & Capabilities ا

Interior

Technology

Safety

Grades

Colours

Wheels & Trim

Accessories

ies Specifications & Equipment

Additional information









The 2.8 litre D-4D dieset engine maximises power and fuel efficiency with no comprise on noise level.

DIESE

2.4 DIESEL MANUAL

Power 150 DIN hp
Fuel consumption* 27.4–32.8 mpg
CO₂ emissions* 223–269 g/km
Available on Active, Icon &
Invincible

DIESEL

2.4 DIESEL AUTOMATIC

Power 150 DIN hp Fuel consumption* 30.1–30.7 mpg CO₂ emissions* 241–246 g/km Available on Icon & Invincible

DIESEL

2.8 DIESEL MANUAL

Power 204 DIN hp Fuel consumption* 32.8–33.2 mpg CO₂ emissions* 223–225 g/km Available on Invincible & Invincible X

DIESEL

2.8 DIESEL AUTOMATIC Power 204 DIN hp Fuel consumption* 30.1–30.7 mpg

Fuel consumption* 30.1–30.7 mp. CO₂ emissions* 242–248 g/km Available on Invincible & Invincible X

*WLTP combined cycle.

Wherever your journey, Hilux will take you there. With a choice of two powerful, efficient engines and the ability to tow up to 3.5 tonnes, it has the capacity to move mountains. A new 2.8 litre diesel engine, producing 204 DIN hp and up to 500 Nm of torque, joins the line-up. Capable of 0–62 mph in just 10.0 seconds, it's the most powerful Hilux ever, and with power that's delivered low down the rev range, you have the torque just when you need it. Coupled with redesigned suspension and the availability of Trailer Sway Control, you'll appreciate how Hilux delivers superb towing ability together with new levels of refinement.



Did you know... British TV show
Top Gear tried to 'destroy' a 1988
Hilux with 300,000 km on the
clock. Despite washing it out to
sea, hitting it with a wrecking ball,
dropping a caravan on top of it and
setting it alight, after a short repair
with basic tools it could still be
driven away.









The Hilux stands out from the crowd. Its muscular stance conveys a sense of power, whilst the striking front and rear bumpers and tough body mouldings protect its rugged bodywork from damage. Check out the stunning light designs and the range of robust wheel designs that further enhance its tough good looks. Want to take it to the max? Look no further than the GR SPORT model, with a unique and prominent design ... it's the ultimate statement of Hilux power and style.

BUILT FOR GREATNESS. DESIGNED FOR **PLEASURE**

Did you know... Owning a 1985, jet black, 4x4 SR5 Xtracab Hilux was the dream of Marty McFly, played by Michael J Fox, in the box-office hit Back to the Future. But before he gets a chance to drive the truck, McFly is propelled back to 1955 where he meets his teenage parents-to-be.



Engine & Drive

Design

Durability & Capabilities Interior

Technology

Safety

Grades

Colours

Wheels & Trim

Accessories

Equipment

information

Keep up to Date Build your Hilux Book a Test Drive Find a Dealer Click right for more









Because Hilux is engineered and tested to operate in the world's most extreme environments, you can rely on the legendary quality, durability and reliability that exists in every new vehicle. With a super strong body frame, a wading depth of up to 700 mm and exceptional wheel articulation even the toughest terrain can be tackled with confidence. Rigorous testing, and unique component design, honed over half a century, has resulted in a unique vehicle. Designed, engineered and built like no other pick-up.

TAKE YOUR PASSIONS TO NEW TERRITORIES AND BEYOND

Did you know... The Killin Mountain Rescue Team in Scotland depend on Hilux 4x4 pick-ups to transport rescue teams and equipment into the most dangerous and remote

areas of the mountains. When lives are at stake, the go-anywhere capabilities of Hilux become lifesavers.

Durability & Colours Wheels & Trim Specifications & **Additional Engine & Drive** Design Interior Technology Safety Grades Accessories Capabilities Equipment information







There's good reason to feel confident in a Hilux. Hill start Assist Control (HAC) and Active Traction Control (A-TRC) make the smoothest start simple, whilst its capacity to carry and tow means nothing gets left behind. So, whether you're climbing or descending the piste (with Downhill Assist Control (DAC)) when you're in a Hilux you can be sure you are in the very safest of hands*.

* Specification dependent on model.

3.5T[§] TOWING CAPACITY AND 1 TONNE PAYLOAD: LEAVE NOTHING BEHIND



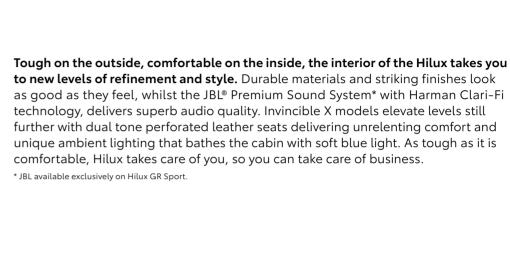
§ Up to 3.5 tonnes, 4WD only

Engine & Drive Design Durability & Interior Technology Safety Grades Colours Wheels & Trim Accessories Specifications & Additional Equipment information









YOUR SPACE YOUR WORLD

WHATEVER YOUR
MUSIC TASTES,
LET JBL® AUDIO
DELIVER THE SOUND

Engine & Drive Design Durability & Interior Technology Safety Grades Colours Wheels & Trim Accessories Specifications & Additional Equipment information









TECHNOLOGY DESIGNED AROUND YOU

Did you know... An expedition to the most northern spot of Russia is a trip that tests the strength of any team. But with the help of two Tovota Hilux, a team succeeded in covering more than 1,000 km of extreme driving conditions through polar nights.

Engine & Drive Interior Grades Colours Wheels & Trim Specifications & **Additional** Design **Durability &** Technology Safety Accessories **Capabilities** Equipment information







PEACE OF MIND? COMES AS STANDARD

Toyota Safety Sense includes advanced active safety systems for an even safer and more relaxed drive. At its heart are

active technologies that can

assist the driver.

lane departure.

Lane Departure Alert helps to Trailer Sway Control (TSC), keep you on course by providing an audio and visual warning if the vehicle starts to drift from its etc. whenever you are towing. lane marking without use of the With sensors detecting yaw, turning signal. Steering Control applies corrective force in the

Intelligent Cruise Control

which includes Adaptive Cruise Control combined with Road Sign Assist, automatically keeps the car at a pre-selected speed and warns the driver if the speed limit changes

suppresses any sway caused by wind, bumpy roads or steering acceleration and steering, TSC uses deceleration control and yaw moment to limit sway.

Because your safety is our priority, Hilux is fitted with an advanced safety system, Toyota Safety Sense. Using both camera and laser technology Toyota Safety Sense combines a range of active technologies including Pre-Collision System with Pedestrian and Cyclist Detection, Intelligent Adaptive Cruise Control and Lane Departure Alert with Brake Induced Steering, whilst Trailer Sway Control always keeps loads in line and under control. With the reassurance of seven airbags, a strong body-on-frame construction and the extensive use of high tensile steel throughout, the Hilux keeps you protected whatever the adventure.



Hilux. His 'territory' is more than 100,000 square kilometres of rural Queensland and he estimates there are seven to eight thousand windmills to service.



Engine & Drive

Design

Durability & Capabilities Interior

Technology

Safety

Grades

Colours

Wheels & Trim

Accessories

Specifications & Equipment

Additional information

Click right for more grades Keep up to Date Build your Hilux Book a Test Drive Find a Dealer











ACTIVE GRADE

Main features

- 17" steel wheels
- Toyota Safety Sense 2: Pre-Collision System with Cyclist and Pedestrian Detection, Lane Departure Alert, Road Sign Assist and Adaptive Cruise Control
- Manual air conditioning
- Black PVC interior*
- 4.2" colour TFT screen for multi-information display
- Radio and CD player with Bluetooth® connectivity
- USB & AUX connector
- Auto headlights
- Daytime running lights
- Front power windows
- Power-adjustable door mirrors
- Electric heated door mirrors
- Full-size temporary spare wheel (underbody)
- 4x4 Rear Differential Lock
- Hill-start Assist Control (HAC)
- 12V power outlet front

Optional features

- Plastic bed liner
- Spray-on bed liner
- Aluminium bed liner
- Twin side utility box
- Rear deck utility box
- Sliding deck floor
- Aluminium tonneau cover
- Textile floor mats
- 17" machined black alloys
- Towing: Flanged Tow Bar Ball & Pin Tow Bar
- Dash cameras
- * Only on single cab and extra cab.

Safety **Engine & Drive Durability &** Grades Colours Wheels & Trim Specifications & Additional Design Interior Technology Accessories Capabilities Equipment information













ICON GRADE

Main features (additional to Active)

- 17" dark grey alloy wheels (6-spoke)
- Smartphone integration including Apple CarPlay & Android Auto™
- Toyota Touch® 2 with 8" multimedia screen
- Digital Audio Broadcast (DAB)
- Reversing camera with static guidelines
- Auto Limited Slip Differential
- LED front fog lights
- Privacy glass
- Black fabric with vertical pattern
- Manually height-adjustable driver seat
- 4-spoke leather steering wheel
- Power-retractable door mirrors
- Side steps
- Downhill Assist Control (DAC)
- 12V power socket front x 2

Optional features

- Plastic bed liner
- Spray-on bed liner
- Aluminium bed liner
- Twin side utility box
- Rear deck utility box
- Sliding deck floor
- Sport bars (black & chrome)
- Soft tonneau cover
- Aluminium tonneau cover
- Manual roll covers (black & chrome)
- Toyota leisure hardtop
- Rubber floor mats
- Side bars (black & chrome)
- 17" machined black alloys
- Towing: Flanged Tow Bar Ball & Pin Tow Bar
- Dash cameras



Keep up to Date Build your Hilux Book a Test Drive Find a Dealer Click right for more grades







INVINCIBLE GRADE

Main features (additional to Icon)

- 18" machined-face alloy wheels (6-spoke)
- Front & rear parking sensors
- Heated driver & front passenger seats
- Smart entry & push-button start
- LED dual-beam projector headlights
- LED daytime running lights
- LED rear lights
- Auto-dimming rear-view mirror
- Automatic headlight levelling
- Dual-zone automatic air conditioning
- Power windows with auto up & down function
- Front wiper de-icer
- Tailgate Damper
- Full-size spare alloy wheel

Options for Invincible

- 2.8 litre enginePlastic bed liner
- Spray-on bed liner
- Aluminium bed liner
- Twin side utility box
- Rear deck utility box
- Sliding deck floor
- Sport bars (black & chrome)
- Soft tonneau cover
- Aluminium tonneau cover
- Manual roll covers (black & chrome)— Toyota leisure hardtop
- Rubber floor mats
- Side bars (black & chrome)
- 18" matte black alloys
- Towing: Flanged Tow Bar Ball & Pin Tow Bar
- Dash cameras





Engine & Drive

Design

Durability & Capabilities Interior

Technology

Safety


Grades

Colours

Wheels & Trim

Accessories

Specifications & Equipment Additional information



— 18" black alloy wheels (5-spoke)

— Panoramic view monitor - Tailgate Damper — Unique exterior design

Blue ambient lighting

Sliding deck floor

— Sport bars (black & chrome)

— Aluminium tonneau cover

— Side bars (black & chrome) — Towing: Flanged Tow Bar

Ball & Pin Tow Bar

— Black leather









Safety Colours Specifications & **Engine & Drive** Durability & Interior Grades Wheels & Trim Additional Design Technology Accessories Capabilities Equipment information

Find a Dealer Keep up to Date Build your Hilux Book a Test Drive







GR SPORT GRADE

Main features (additional to Invincible)

- 17" bi-tone black machined-face GR SPORT alloy wheels (6 double spoke)
- Front and rear monotube shock absorbers
- Front red coil springs
- Black meshed upper front grille with TOYOTA name logo
- Black Sports Bar*
- JBL® Premium Sound System with 9 speakers
- Toyota Touch® 2 with Go navigation
- GR SPORT seats with black leather and Alcantara® with red perforation and stitching
- Heated rear seats
- GR SPORT interior styling
- Paddle shifts

Optional features

- Plastic bedliner⁵ — Spray-on bedliner§
- Aluminium bedliner
- Twin side utility box
- Rear deck utility box
- Sliding deck floor
- Manual roll cover
- Toyota genuine leisure hardtop^o — Side bars (black & chrome)
- 17" machined black alloys
- Flanged Towbar
- Ball & Pin Towbar
- * Not compatible with hardtop.
- § Underail only.
- ⁶ GR Sport Hardtop Ready grade only





Engine & Drive

Design

Durability & Capabilities Interior

Technology

Safety

Grades

Colours

Wheels & Trim

Accessories

Equipment

Specifications & Additional information









Engine & Drive Design Durability & Interior Technology Safety Grades Colours Wheels & Trim Accessories Specifications & Additional Equipment information









READY TO GO ANYWHERE WHEELS & TRIMS

1. 17" black steel wheels

Standard on Active

2. 17" dark grey alloy wheels (6-spoke)
Standard on Icon

3.18" machined-face alloy wheels (6-spoke)
Standard on Invincible

4. 18" black alloy wheels (5-spoke)

Standard on Invincible X

5. 17" bi-tone black machined-face GR SPORT alloy wheels (6 double spoke)
Standard on GR SPORT



Engine & Drive Design Durability & Interior Technology Safety Grades Colours Wheels & Trim Accessories Specifications & Additional Equipment information









ACCESSORIES

Designed for your Toyota, our genuine accessories are fitted by trained Toyota professionals and are of the highest quality. Our accessories packs include only genuine Toyota accessories and are produced to meet your needs. Genuine Toyota accessories are available to purchase from any Toyota dealer or our official eBay store, for full peace of mind a 12-month warranty is included.







BED PROTECTION

1. Plastic Bed Liner 2. Spray-On Bed Liner 3. Aluminium Bed Liner



SPORT BARS

Sport bars are the number one styling accessory for all pick-up customers. Available in either chrome or matte black, Toyota sport bars offer a distinct finish when complete with matching side bars and roll cover.

1. Sport Bar Chrome 2. Sport Bar Matte Black Standard on GR SPORT





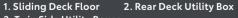


SIDE BARS

1. Side Bars Chrome 2. Side Bars Black

BED UTILITY

3. Twin Side Utility Boxes





GENUINE **TOYOTA ACCESSORIES** FOR A MORE STRIKING AND READY-FOR-**ANYTHING HILUX**

Colours

Grades

Engine & Drive Design **Durability &** Interior Technology Safety **Capabilities**

Wheels & Trim

Accessories

Specifications & Equipment

Additional information







BED COVERS (+ SPORT BARS)

Available in a variety of designs, Toyota's wide range of bed covers provide a modern and stylish look with practicality. The leisure hardtop is colour coded, lockable and designed with pop-out windows and interior battery powered LED lights. The aluminium tonneau cover is robus yet stylish with key entry lock. The manual roll cover available in either black or aluminum offers multi-stage opening with key entry lock, and the soft tonneau cover is finished in a hard-wearing vinyl for quick easy access.

- 1. Soft Tonneau Cover
- 2. Manual Roll Cover Black
- 3. Manual Roll Cover Aluminium
- 4. Aluminium Tonneau Cover
- 5. Commercial Hardtop*
- * Cross bars optional extra.



CROSS BARS

Toyota cross bars are purpose-designed for extra carrying capacity. They are aerodynamic, fully lockable, easy to fit and incorporate a quick release concept.

- 1. Cabin Cross Bars
- 2. Aluminium Tonneau Cover Cross Bars
- 3. Manual Roll Cover Cross Bars



EXTRAS

- 1. Rubber Floor Mats
- 2. Textile Floor Mats
- 3. 18" Matte Black Alloys
- 4. 17" Machined Black Alloys
- 5. High-Beam Lamps

















SPECIFICATIONS

| ENVIRONMENTAL PERFORMANCE | 2.4 Diesel (150hp) Manual | 2.4 Diesel (150hp) Automatic | 2.8 Diesel (204hp) Manual | 2.8 Diesel (204hp) Automatic |
|--|------------------------------|---------------------------------|------------------------------|---------------------------------|
| CO ₂ Combined WLTP (g/km) | 223–269 | 241–246 | 223–225 | 242-248 |
| Fuel Economy – Combined Max WLTP (mpg) | 27.4-32.8 | 30.1–30.7 | 32.8-33.2 | 30.1–30.7 |
| Fuel Grade – recommended | 48 or more (cetane) | 48 or more (cetane) | 48 or more (cetane) | 48 or more (cetane) |
| Fuel tank capacity | 80 | 80 | 80 | 80 |
| Euro class | EURO 6 AO | EURO 6 AO | EURO 6 AO | EURO 6 AO |
| Carbon monoxide, CO (mg/km) | 42.2* / 71.9§ | 16.0 | 24.7 | 27.0 |
| Hydrocarbons, THC & Nitrogen Oxides, NOx (mg/km) | 54.9* / 62.2§ | 35.2 | 49.1 | 32.9 |
| Nitrogen Oxides, NOx (mg/km) | 49.7* / 56.6§ | 31.6 | 46.8 | 31.4 |
| Sound Level Drive by (dB(A)) | 73.0 | 73.0 | 74.9 | 73.8 |

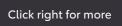
Figures are provided for comparative purposes; only compare fuel consumption and CO₂ figures with other cars tested to the same technical procedures. These figures may not reflect real life driving results. All models and grades are certified according to the World Harmonised Light Vehicle Test Procedure (WLTP), which replaces the New European Driving Cycle test procedure (NEDC). All CO₂ figures quoted are NEDC equivalent. All mpg figures quoted are WLTP figures.

* Active Single Cab. § Active – Double & Extra Cab, Icon & Invincible.

| Engine code 2GD-FTV (High) 2GD-FTV (High) 1GD-FTV (High) 1GD-FTV (High) Number of cylinders 4, in line 4, in line 4, in line 4, in line Fuel injection system Fuel injection Fuel injection Fuel injection Displacement (cc) 2393 2393 2755 2755 Bore x stroke (mm x mm) 92 x 90 92 x 103.6 92 x 103.6 Compression ratio 15.6:1 15.6:1 15.6:1 Maximum output (kW@rpm) 110 / 3400 110 / 3400 150 / 3400 150 / 3400 | ENGINE | 2.4 Diesel (150hp) Manual | 2.4 Diesel (150hp) Automatic | 2.8 Diesel (204hp) Manual | 2.8 Diesel (204hp) Automatic |
|---|-------------------------|------------------------------|---------------------------------|------------------------------|---------------------------------|
| Fuel injection system Fuel injection Fuel injection Fuel injection Displacement (cc) 2393 2393 2755 2755 Bore x stroke (mm x mm) 92 x 90 92 x 90 92 x 103.6 92 x 103.6 Compression ratio 15.6:1 15.6:1 15.6:1 15.6:1 | Engine code | 2GD-FTV (High) | 2GD-FTV (High) | 1GD-FTV (High) | 1GD-FTV (High) |
| Displacement (cc) 2393 2393 2755 2755 Bore x stroke (mm x mm) 92 x 90 92 x 90 92 x 103.6 92 x 103.6 Compression ratio 15.6:1 15.6:1 15.6:1 15.6:1 | Number of cylinders | 4, in line | 4, in line | 4, in line | 4, in line |
| Bore x stroke (mm x mm) 92 x 90 92 x 103.6 92 x 103.6 Compression ratio 15.6:1 15.6:1 15.6:1 | Fuel injection system | Fuel injection | Fuel injection | Fuel injection | Fuel injection |
| Compression ratio 15.6:1 15.6:1 15.6:1 15.6:1 15.6:1 | Displacement (cc) | 2393 | 2393 | 2755 | 2755 |
| | Bore x stroke (mm x mm) | 92 x 90 | 92 x 90 | 92 x 103.6 | 92 x 103.6 |
| Maximum output (kW@rpm) 110 / 3400 110 / 3400 150 / 3400 150 / 3000 | Compression ratio | 15.6:1 | 15.6:1 | 15.6:1 | 15.6:1 |
| | Maximum output (kW@rpm) | 110 / 3400 | 110 / 3400 | 150 / 3400 | 150 / 3000 |
| Maximum torque (Nm@rpm) 400 / 1600–2000 400 / 1600–2000 420 / 1400–3400 500 / 1600–2800 | Maximum torque (Nm@rpm) | 400 / 1600–2000 | 400 / 1600–2000 | 420 / 1400-3400 | 500 / 1600-2800 |

| TRANSMISSION | 2.4 Diesel (150hp) Manual | 2.4 Diesel (150hp) Automatic | 2.8 Diesel (204hp) Manual | 2.8 Diesel (204hp) Automatic |
|---------------------|------------------------------|---------------------------------|------------------------------|---------------------------------|
| Transmission Type | Manual | Automatic | Manual | Automatic |
| Gear 1 | 4.784 | 3.600 | 4.784 | 3.600 |
| Gear 2 | 2.423 | 2.090 | 2.423 | 2.090 |
| Gear 3 | 1.443 | 1.488 | 1.443 | 1.488 |
| Gear 4 | 1.000 | 1.000 | 1.000 | 1.000 |
| Gear 5 | 0.777 | 0.687 | 0.826 | 0.687 |
| Gear 6 | 0.643 | 0.580 | 0.643 | 0.580 |
| PERFORMANCE | 2.4 Diesel (150hp) Manual | 2.4 Diesel (150hp) Automatic | 2.8 Diesel (204hp) Manual | 2.8 Diesel (204hp) Automatic |
| Maximum Speed (mph) | 105 | 105 | 108 | 108 |
| SUSPENSION | 2.4 Diesel (150hp) Manual | 2.4 Diesel (150hp) Automatic | 2.8 Diesel (204hp) Manual | 2.8 Diesel (204hp) Automatic |
| Front | Double wishbone | Double wishbone | Double wishbone | Double wishbone |
| Rear | Leaf spring rigid axle | Leaf spring rigid axle | Leaf spring rigid axle | Leaf spring rigid axle |
| BRAKES | 2.4 Diesel (150hp) Manual | 2.4 Diesel (150hp) Automatic | 2.8 Diesel (204hp) Manual | 2.8 Diesel (204hp) Automatic |
| Front | Ventilated disc 4-cylinder | Ventilated disc 4-cylinder | Ventilated disc 4-cylinder | Ventilated disc 4-cylinder |
| Rear | Drum | Drum | Drum | Drum |











SPECIFICATIONS

| WEIGHTS & TOWING CAPACITY | Single Cab | Extra Cab | Double Cab |
|--|------------|-----------|--|
| Gross train weight – total (kg) | 6000 | 6200 | 6300 |
| Gross vehicle weight – total (kg) | 3080 | 3150 | 3210 |
| Kerb weight / unladen weight (kg) | 1975–2130 | 2075–2280 | 2105–2300 / 2110–2325 / 2120–2335 / 2125–2340 |
| Maximum trailer weight – braked (kg) | 3500 | 3500 | 3500 |
| Maximum trailer weight – unbraked (kg) | 750 | 750 | 750 |
| Gross vehicle weight – front (kg) | 1450 | 1450 | 1450 |
| Gross vehicle weight – rear (kg) | 1850 | 1920 | 1920 |

| EXTERIOR DIMENSIONS | Single Cab | Extra Cab | Double Cab |
|----------------------|------------|-----------|--------------|
| Exterior length (mm) | 5325 | 5325 | 5325 |
| Exterior width (mm) | 1855 | 1855 | 1855 / 1900* |
| Exterior height (mm) | 1795 | 1810 | 1815 |
| Front tread (mm) | 1540 | 1540 | 1540 |
| Rear tread (mm) | 1550 | 1550 | 1550 |
| Overhang front (mm) | 990 | 985 | 985 |
| Overhang rear (mm) | 1255 | 1255 | 1255 |
| Wheelbase (mm) | 3085 | 3085 | 3085 |

LEGENDARY CAPABILITIES







APPROACH AND DEPARTURE ANGLES



MAXIMUM CLIMB ANGLE

INTERIOR DIMENSIONS

| Number of seats | 25 / 40 / 5** |
|----------------------|---------------|
| Interior length (mm) | 1404º / 1697 |
| Interior width (mm) | 1480 / 14810 |
| Interior height (mm) | 1168º / 1170 |

- = Not available

* Invincible X.

STEERING

| Turning radius – tyre (m) | 6.4 |
|---------------------------|-----|
| | |

OFF ROAD

⁰ Extra Cab.

** Double Cab.

| Min. running ground clearance (mm) | 227§ / 289⁰ / 310** |
|------------------------------------|---------------------|
| Approach angle (°) | 29 |
| Departure angle (°) | 25§ / 26 |

| | | | Invincible X | GR SPORT |
|---|-----------------------|---|--------------|----------|
| • | _ | _ | _ | _ |
| _ | • | _ | _ | _ |
| _ | _ | _ | _ | • |
| - | _ | • | _ | _ |
| _ | _ | _ | • | _ |
| • | • | _ | _ | _ |
| - | _ | • | • | • |
| • | • | _ | _ | _ |
| - | _ | • | • | • |
| | - - - • - | | | |

§ Single Cab.



0 = Optional

= Standard



| Hugh | |
|---------|--|
| 1550 mm | |

Engine & Drive Durability & Wheels & Trim Additional Design Interior Technology Safety Grades Colours Specifications & Accessories Capabilities information Equipment



Click right for more





EQUIPMENT

| EXTERIOR STYLING | Active | Icon | Invincible | Invincible X | GR SPORT |
|--------------------------------------|--------|------|------------|--------------|----------|
| Black door handles | • | _ | _ | _ | • |
| Chrome door handles | _ | • | • | _ | _ |
| Dark grey door handles | _ | _ | _ | • | _ |
| Black door mirrors | • | _ | _ | _ | • |
| Chrome door mirrors | _ | • | • | _ | _ |
| Dark grey door mirrors | _ | _ | _ | • | _ |
| Body-coloured front bumper | • | • | • | • | • |
| Black lower front grille | • | _ | _ | _ | _ |
| Black painted lower front grille | _ | • | • | _ | • |
| Dark grey painted lower front grille | _ | _ | _ | • | _ |
| Black G-mesh grille with Toyota logo | _ | _ | _ | _ | • |
| Black upper front grille | • | _ | _ | _ | _ |
| Black painted upper front grille | _ | • | • | _ | • |
| Dark grey upper front grille | _ | _ | _ | • | _ |
| Black side steps | _ | • | • | • | • |
| Dark grey rear bumper | •* | _ | _ | • | • |
| Chrome rear bumper | _ | • | • | _ | _ |
| Privacy glass | _ | • | • | • | • |

^{*} Not on active Chassis.

| EXTERIOR COMFORT | Active | Icon | Invincible | Invincible X | GR SPORT |
|-----------------------------------|--------|------|------------|--------------|----------|
| Smart Entry & Push-button start | - | _ | • | • | • |
| Auto headlights | • | • | • | • | • |
| Follow-me-home headlights | • | • | • | • | • |
| Headlight cut-off reminder | • | • | • | • | • |
| Power-adjustable door mirrors | • | • | • | • | • |
| Electric heated door mirrors | • | • | • | • | • |
| Manually retractable door mirrors | • | - | _ | _ | _ |
| Power retractable door mirrors | - | • | • | • | • |
| Rear tailgate | •* | • | • | • | • |
| Tailgate Damper | - | _ | • | • | • |
| Remote door lock | • | • | • | • | • |

^{*} Not on active Chassis.

| Active | Icon | Invincible | Invincible X | GR SPORT |
|--------|---|------------|--------------|----------|
| • | _ | _ | _ | _ |
| - | • | • | • | • |
| _ | _ | _ | • | • |
| • | • | • | • | • |
| • | • | • | • | • |
| • | • | • | • | • |
| • | _ | _ | _ | _ |
| - | • | • | • | • |
| • | • | • | _ | _ |
| - | _ | _ | • | • |
| - | • | • | • | • |
| • | _ | _ | _ | _ |
| - | • | • | • | • |
| - | - | • | • | • |
| | • | | | |

| Engine & Drive | Design | | Interior | Technology | Safety | Grades | Colours | Wheels & Trim | Accessories | Specifications & | Additional |
|----------------|--------|--------------|----------|------------|--------|--------|---------|---------------|-------------|------------------|-------------|
| | | Capabilities | | | | | | | | Equipment | information |



Click right for more





EQUIPMENT

| INTERIOR COMFORT | Active | Icon | Invincible | Invincible X | GR SPORT |
|--|--------|------|------------|--------------|----------|
| Manual air conditioning | • | • | _ | _ | _ |
| Dual-zone automatic air conditioning | _ | _ | • | • | • |
| 12v power outlet - front | • | _ | _ | _ | _ |
| 12v power socket - front x 2 | _ | • | • | • | • |
| 4.2" colour TFT screen for multi-information display | • | • | • | • | • |
| Adaptive Cruise Control (ACC) switch on steering wheel | • | • | • | • | • |
| Lane Departure Alert (LDA) switch on steering wheel | • | • | • | • | • |
| Audio switches on steering wheel | • | • | • | • | • |
| Telephone switches on steering wheel | • | • | • | • | • |
| Voice recognition switch on steering wheel | • | • | • | • | • |
| Multimedia switches on steering wheel | • | • | • | • | • |
| Auto-dimming rear-view mirror | _ | _ | • | • | • |
| Manual telescopic & tilting steering wheel | • | • | • | • | • |
| Variable Flow Control (VFC) power steering | • | • | • | • | • |
| Shade band on windscreen | _ | • | • | • | • |
| Power passenger window lock | • | • | • | • | • |
| Anti-jam protection on driver window only | • | • | _ | _ | _ |
| Auto up & down function with anti-jam on front power windows | _ | _ | • | • | • |

| INTERIOR COMFORT | Active | Icon | Invincible | Invincible X | GR SPORT |
|---|--------|------|------------|--------------|----------|
| Front & rear power windows | • | • | • | • | • |
| Fixed rear windscreen with defogger | • | • | • | • | • |
| Front wiper de-icer | _ | _ | • | • | • |
| Washer fluid level warning | • | • | • | • | • |
| Pollen air filter | • | • | • | • | • |
| ECO-driving Indicator | • | • | • | • | • |
| Heated driver & front passenger seats | _ | _ | • | • | • |
| Heated rear seats | _ | _ | _ | • | • |
| Manually height-adjustable driver seat | _ | • | • | _ | _ |
| Power adjustable drivers seat (height, sliding & reclining) | _ | _ | _ | • | • |
| Manually reclining & sliding drivers seat | • | • | • | _ | _ |
| Microphone on front personal light | • | • | • | • | • |
| Mirror on passenger sun visor | _ | • | • | • | • |
| Driver & front passenger personal lights | • | • | • | • | • |
| Illuminated entry system | • | • | • | • | • |
| Rear passenger footwell heating | _ | _ | • | • | • |
| Rear passenger room light | _ | • | • | • | • |
| Single tip-up rear bench | •* | _ | - | - | _ |
| 60:40 split tip-up rear bench | _ | • | • | • | • |

^{*} Only with Double Cab.

| Engine & Drive | Design | Durability & | Interior | Technology | Safety | Grades | Colours | Wheels & Trim | Accessories | Specifications & | Additional |
|----------------|--------|--------------|----------|------------|--------|--------|---------|---------------|-------------|------------------|-------------|
| | | Capabilities | | | | | | | | Equipment | information |



Click right for more





EQUIPMENT

| STORAGE | Active | Icon | Invincible | Invincible X | GR SPORT |
|---|--------|------|------------|--------------|----------|
| Coats hooks – 2 rear | _ | • | • | • | • |
| Cooler in upper glovebox | • | • | • | • | • |
| Driver & passenger seatback pockets | _ | • | • | • | • |
| Front cup & bottle holders | • | • | • | • | • |
| Lockable glovebox | • | • | • | • | • |
| Rear cup & bottle holders | _ | • | • | • | • |
| Rear passenger under-bench storage | _ | • | • | • | • |
| Seatback pockets – shopping bag hooks | _ | • | • | • | • |
| Sunglasses holder | • | • | • | • | • |
| Ticket holder on driver sun visor | • | • | • | • | • |
| MULTIMEDIA | Active | Icon | Invincible | Invincible X | GR SPORT |
| Toyota Touch® 2 multimedia system | _ | • | • | • | • |
| Toyota Touch® 2 with Go navigation | _ | _ | _ | • | • |
| Smartphone integration incl Apple CarPlay & Android Auto™ | _ | • | • | • | • |
| JBL® Premium Sound System | _ | _ | _ | _ | • |
| 8" multimedia screen | _ | • | • | • | • |
| 2 speakers | •* | _ | _ | _ | _ |
| 4 speakers | •§ | _ | _ | _ | _ |
| 6 speakers | _ | • | • | • | _ |
| 9 speakers | _ | _ | _ | _ | • |
| Bluetooth® connectivity | • | • | • | • | • |
| Digital Audio Broadcast (DAB) | - | • | • | • | • |
| | | | | | |
| Radio and CD player with WMA and MP3 | • | - | _ | - | _ |

| ŧ | Active | Sina | le Ca | b. |
|---|--------|------|-------|----|
| | | | | |

USB connector

| SAFETY | Active | Icon | Invincible | Invincible X | GR SPORT |
|--|--------|------|------------|--------------|----------|
| Pre-Collision System with Pedestrian and Cyclist Detection | • | • | • | • | • |
| Lane Departure Alert (LDA) with Brake-induced Steering | • | • | • | • | • |
| Road Sign Assist (RSA) | • | • | • | • | • |
| e-Call emergency system | • | • | • | • | • |
| Intelligent Adaptive Cruise Control | • | • | • | • | • |
| Front & rear parking sensors | _ | _ | • | • | • |
| Panoramic view monitor | _ | _ | _ | • | • |
| Reversing camera | _ | • | • | • | • |
| Anti-lock Braking System (ABS) | • | • | • | • | • |
| Brake Assist (BA) | • | • | • | • | • |
| Indicators integrated on door mirrors | • | • | • | • | • |
| LED daytime running lights | _ | _ | • | • | • |
| LED dual-beam projector headlights | _ | _ | • | • | • |
| LED front fog lights | _ | • | • | • | • |
| Rear fog light | • | • | • | • | • |
| LED high mounted stop light | • | • | • | • | • |
| LED indicators | _ | _ | • | • | • |
| LED rear brake lights | • | • | • | • | • |
| LED rear combination lights | _ | _ | • | • | • |
| Automatic headlight levelling | _ | _ | • | • | • |
| Daytime running lights | • | • | _ | _ | _ |
| Headlight cleaners | _ | • | • | _ | • |
| Hill-start Assist Control (HAC) | • | • | • | • | • |
| Downhill Assist Control (DAC) | _ | • | • | • | • |
| Emergency Brake-light Signal (EBS) | • | • | • | • | • |
| Traction Control (TRC) | • | • | • | • | • |

| Engine & Drive | Design | Durability & | Interior | Technology | Safety | Grades | Colours | Wheels & Trim | Accessories | Specifications & | Additional |
|----------------|--------|--------------|----------|------------|--------|--------|---------|---------------|-------------|------------------|-------------|
| | | Capabilities | | | | | | | | Equipment | information |

e Cab. S Active Double & Extra Cab.







EQUIPMENT

| SAFETY | Active | Icon | Invincible | Invincible X | GR SPORT |
|---|--------|------|------------|--------------|----------|
| Trailer Sway Control (TSC) | • | • | • | • | • |
| Vehicle Stability Control (VSC) | • | • | • | • | • |
| Immobiliser | • | • | • | • | • |
| Spare wheel carrier (under body) | • | • | • | • | • |
| Supplemental Restraint System (SRS) airbags – 7 airbags | • | • | • | • | • |
| Front passenger airbag detector | • | • | • | • | • |
| Front passenger airbag on/off switch | • | • | • | • | • |
| ISOFIX child restraint system | _ | • | • | • | • |
| Front seat belt reminder | • | • | • | • | • |
| Rear seat belt reminder | _ | • | • | • | • |
| Adjustable driver seat belt extender | _ | • | • | • | • |
| Pre-tensioners and force limiters | _ | • | • | • | • |
| Cargo deck – cabin-protection deck frame | • | _ | _ | _ | _ |

| PERFORMANCE, TRANSPORT & PROTECTION | Active | Icon | Invincible | Invincible X | GR SPORT |
|--|--------|------|------------|--------------|----------|
| Cargo deck – inner load hooks for cargo | • | • | • | • | • |
| Cargo deck – outer load hooks for cargo deck | • | _ | _ | _ | _ |
| Front & rear mudguards | • | • | • | • | • |
| Underbody protection cover | • | • | • | • | • |
| Wide fenders | _ | • | • | _ | • |
| Off-road Turn Assist | • | • | • | • | • |
| 4x4 – Rear Differential Lock | • | • | • | • | • |
| Front spoiler | - | • | • | • | • |
| Floor mats | _ | • | • | • | • |
| PVC floor mats | • | _ | _ | _ | _ |

| Engine & Drive | Design | Durability & Capabilities | Interior | Technology | Safety | Grades | Colours | Wheels & Trim | Accessories | Specifications & Equipment | Additional information |
|----------------|--------|------------------------------|----------|------------|--------|--------|---------|---------------|-------------|-------------------------------|------------------------|
| | | | | | | | | | | | |



Click right for more





OWNING YOUR HILUX

Servicing your Toyota

Toyota Service Pricing means you will be sure to know the cost of your service up front. Expertly trained technicians using only genuine Toyota parts will carry out your service at one of over 200 Authorised Toyota Service Centres. The technicians will advise you on the correct service for your vehicle based on the vehicle's age, mileage and service history.

For more information visit toyota.co.uk/owners/ servicing-and-aftercare/service-mot-maintenance

Service Plans

Inflation-proof pricing with a monthly or one-off payment plan means one less thing to worry about With Toyota Service Plans the price you're quoted is guaranteed for the duration of your plan. The service, parts and labour are all paid for either in monthly instalments or as a one-off payment at the beginning of your plan.

For more information visit toyota.co.uk/owners/ servicing-and-aftercare/service-mot-maintenance

Toyota Price Repairs

We offer transparent prices on a number of repair items for your Toyota giving you peace of mind when it comes to managing costs. Also don't forget we only use genuine Toyota parts, all of which come with at least 12 months' warranty (some even offer unlimited mileage warranties); and your vehicle will always be dealt with by a trained Toyota technician.

For more information visit toyota.co.uk/owners/parts-accessories/parts

Му

Whether you're a long-term owner or have recently taken delivery of a new Toyota, there are lots of reasons to join MyT. Packed with time-saving and convenient features, MyT ensures everything you need to manage your vehicle ownership is in one place. You'll also gain access to My Rewards where you can enjoy great offers and discounts from big brands on everything from family days out to pampering as well as everyday deals.

For more information visit toyota.co.uk/mytoyota or download the **MyT** app now available on iTunes and Android.





Toyota Accessories

Toyota accessories are designed and manufactured with the same care, quality and attention to detail as Toyota vehicles. Tailor-made for your Toyota, they fit perfectly and add a personal touch of style, comfort and practicality. Also, because they've been tested under the most severe conditions, you can have complete confidence in their reliability and durability.

For more information visit toyota.co.uk/owners/parts-accessories/parts

Toyota Roadside Assistance

When you buy a Toyota you will automatically receive 12 months' AA Roadside Assistance in the UK and Europe, free of charge. After the first year the cost of Toyota Roadside Assistance is £7 per month if paid by monthly Direct Debit, £72 per annum if paid by annual Direct Debit, and £76 per annum when paid by all other payment methods.*

For full terms and conditions please visit toyota.co.uk/owners/roadside-assistance

Get up to 10 years/100,000 miles Toyota Warranty[§]

Every new Toyota comes with a 3-year manufacturer's warranty followed by a 12-month / 10,000 miles additional warranty with every service.

Corrosion Cover

The 6-year unlimited mileage cover protects against rust perforation affecting sheet metal body panels as a result of a manufacturing fault. This warranty can also be transferred to any future owner throughout the 6-year period (see service/warranty book for details).

Rust and Paint Cover

The 3-year unlimited mileage cover protects against defects and surface rust as a result of a manufacturing fault.

Toyota Business Centre

Our Toyota Business Centre network promise you same-day access to a business manager or dedicated sales executive. With business offers and interactive wholelife cost modelling tools which consider emissions, fuel economy, servicing,

insurance and residual value data, our advisers can accurately compare tax costs against any competitor. Whenever servicing is due, we can offer fixed-price servicing, free local vehicle collection and delivery (with wash and vac).

Special offers, fixed-price fleet servicing, specialist fleet insurance, business daily hire, Toyota Fleet Financial Services, extended test drives and a dedicated Business Centre Network are just some of the services business customers can expect from Toyota.

For more information visit toyota.co.uk/ business-customers

Toyota Motor Insurance

Toyota Motor Insurance is available for Toyota owners at competitive premiums. To obtain details of the benefits included and to arrange a quotation, please contact your local Toyota Centre or call 0800 350 500.

Flexible Finance from Toyota Financial ServicesAll our plans offer easy budgeting and peace of

All our plans offer easy budgeting and peace of mind, and **AccessToyota** brings these benefits together in one flexible package.

Toyota Financial Services, Great Burgh, Burgh Heath, Epsom, Surrey, KT18 5UZ.

Finance subject to status to over 18s only. Indemnities may be required. Terms and conditions apply.

TFS is authorised and regulated by the Financial Conduct Authority.





^{*} Prices correct at time of going to print.

⁵ Terms and conditions apply. For full details, please ask your official ToyotaCentre or visit https://www.toyota. co.uk/owners/toyota-warranty

Keep up to Date Build your Hilux Book a Test Drive Find a Dealer Click right for more







TOYOTA PROFESSIONAL

Toyota know that your business is more than just a business, which is why we have created a range of commercial vehicles you can trust. Choose from our compact Proace City, Proace, Land Cruiser Commercial or the legendary Hilux and put your business in safe hands. Our dedicated Toyota Professional Centres are on hand to keep you moving. With highly trained technicians and a comprehensive range of services built around you, Toyota Professional offers you the back-up you need for total peace of mind.



MOBILE OFFICE

Should you need to bring your vehicle in for a service, we have all the facilities on hand to make your visit a productive one, with free wi-fi, coffee, and a free wash and yac to top it all off.



FIVE YEARS' ROADSIDE ASSISTANCE

It's reassuring to know that you are never alone: we provide 5 years' free roadside assistance as standard on all of our new commercial vehicles.



SERVICE AT YOUR CONVENIENCE

To help you plan your time efficiently, we will offer you a service slot within 7 days of requesting one.

YOUR COMPLETE PEACE OF MIND WITH TOYOTA

LOW MAINTENANCE COSTS

All Toyota vehicles are designed and engineered to minimise your maintenance costs.

GENUINE PARTS

Providing the reassurance of Toyota quality, only genuine and approved components are used on your vehicle.

ADDED SECURITY

Toyota's comprehensive security system withstands the insurance industry's rigorous 5-minute attack test.

GENUINE ACCESSORIES

Toyota accessories are designed and manufactured with the same care, quality and attention to detail as Toyota vehicles. All accessories are covered by a 3-year warranty when purchased together with the vehicle*.

For more information on peace of mind visit: www.toyota.co.uk/business-customers/toyota-professional

Engine & Drive Design Durability & Interior Technology Safety Grades Colours Wheels & Trim Accessories Specifications & Additional Equipment information

 $^{^{\}star}$ Check with your retailer for specific warranty details.



Click right for more





OVER 40 YEARS OF TOYOTA AT THE DAKAR RALLY

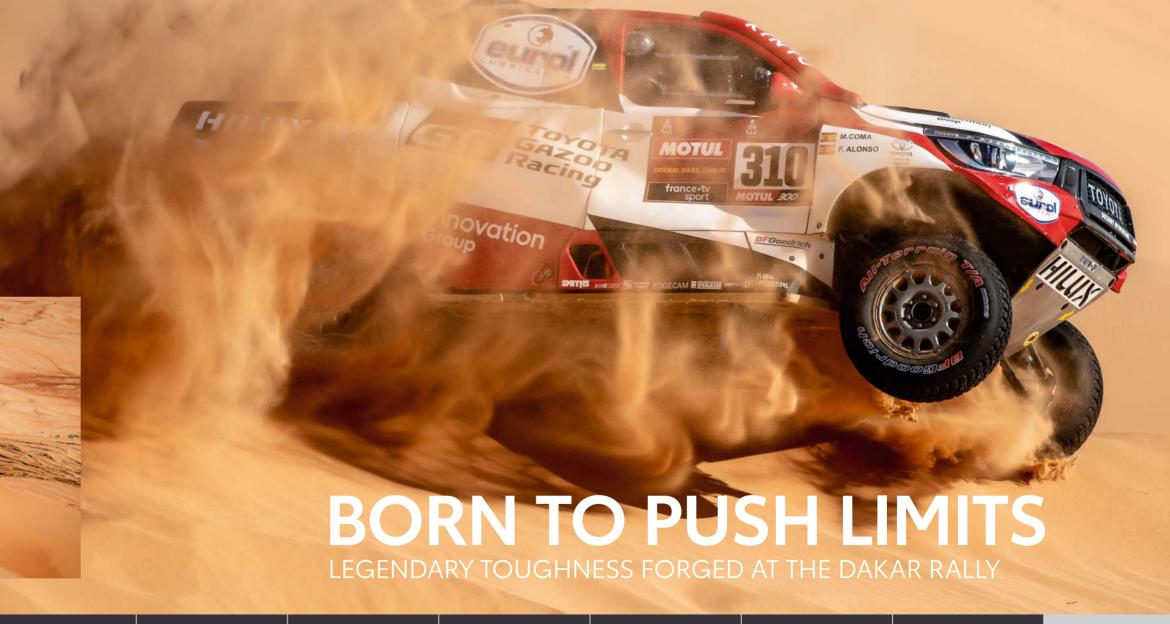
Extreme terrains and terrific speeds. We've never been able to resist the allure of Dakar, the world's toughest race. Now part of the World Rally-Raid Championship (WRRC), success at Dakar is about more than just speed Quality, durability and reliability are vital factors. And that's why we compete - in our endless pursuit to make ever better cars - not just for sport. Toyota's legendary toughness has once again been a triumph with our all-new Dakar challenger, the Toyota GR DKR Hilux T1+, which competed and won the 2022 FIA WRRC. Bigger, stronger and tougher, the Hilux model was the vehicle of choice for the four-crew TOYOTA GAZOO Racing team, including Nasser Al-Attivah who has previously proved the tenacity of the Toyota Hilux in winning the Dakar Rally in 2019, as well as finishing second in 2021.

For more information visit: www.toyota.co.uk/world-of-toyota/toyota-gazoo-racing/tgrdakar

"We will continue to make ever-better cars by traversing the wide variety of roads and terrains across the world."

Akio Toyoda







Durability & Grades Colours Wheels & Trim Specifications & **Engine & Drive** Design Interior Technology Safety Accessories Additional **Capabilities** Equipment information Keep up to Date Build your Hilux Book a Test Drive Find a Dealer Click right for more











CHALLENGE 1 NEW VEHICLE - ZERO CO₂ EMISSIONS

By 2050, we want to reduce the CO₂ emissions from our vehicles by 90% compared to our 2010 levels. To achieve this, we will promote the development of new vehicles with low or zero carbon emissions, and do everything we can to increase the uptake of these vehicles.



CHALLENGE 2

LIFE CYCLE - ZERO CO2 EMISSIONS

We are working to create more environmentally friendly designs - and then analysing and refining them to ensure the lowest possible environmental impact throughout the vehicle's entire life cycle*.



CHALLENGE 3

PLANT - ZERO CO2 EMISSIONS

To reduce carbon emissions at our manufacturing plants, we are focusing on improving the technologies we use and switching to alternative power sources. We are committed to making our facilities more energy-efficient and adopting renewable energy sources such as solar and wind, as well as low-carbon power such as hydrogen energy.



CHALLENGE 4

MINIMISING AND OPTIMISING WATER USAGE

To minimise water usage, we have started to collect rainwater at our manufacturing plants. We have also developed purification methods so that the water we do use can either be used again or returned safely into the local supply.



CHALLENGE 5

ESTABLISHING A RECYCLING-BASED SOCIETY AND SYSTEMS

We've been working on the challenge of resource recycling for 40 years, with the result that 95% of every Toyota Hilux is now reusable and recoverable. In addition, we offer new and innovative ways of returning your vehicle when it eventually reaches 'the end of the road'. We are pursuing full life cycle management for battery recovery & reuse and remanufacturing green parts.



CHALLENGE 6

ESTABLISHING A FUTURE SOCIETY IN HARMONY WITH NATURE

To preserve and enhance our co-existence with the natural world, we are organising reforestation and tree planting, green urban schemes and other environmental initiatives, both at our own sites and in the wider world. Our aim is to establish a society where people and nature coexist in harmony.



Toyota's LCA methodology, which is applied to our passenger vehicles, was reviewed and approved

by TÜV Rheinland and has been certified to comply with ISO14040/14044 standards.

Engine & Drive

Design

Durability & Capabilities Interior

Technology

Safety

Grades

Colours

Wheels & Trim

Accessories

Specifications & Equipment

Additional information

Find a Dealer Keep up to Date Build your Hilux Book a Test Drive







INSPIRING THE WORLD TO MOVE

Over 85 years of innovation have brought us our greatest mission yet: giving the freedom of movement to humankind. That's why Toyota is the Worldwide Official Mobility Partner of the International Olympic Committee and the International Paralympic Committee and proud partner of Team GB and Paralympics GB.

We are committed to making movement better for everyone, whether that be across a country, a city or across a room, because when you are free to move, anything is possible.

START YOUR IMPOSSIBLE





Olympic Partner

Paralympic Partner



Engine & Drive

Design

Durability & Capabilities Interior

Safety

Grades

Colours

Wheels & Trim

Accessories

Specifications & Equipment

Additional information



THE INVINCIBLE YOU CAN IN A HILUX

WWW.TOYOTA.CO.UK/HILUX

While every effort is made to reproduce accurate information, we reserve the right to change specifications, equipment and availability without prior notice. This brochure cannot be regarded as infallible (some of the vehicles shown may not be to exact UK specification), and as such does not constitute an offer for sale of any particular vehicle or specification. For the latest specification and availability, we ask that you contact your local Toyota Centre. Vehicle body colours may differ slightly from the printed images in this brochure.

Figures are provided for comparability purposes; only compare fuel consumption and CO₂ figures tested to the same technical procedures. These figures may not reflect real-life driving results. All vehicles are certified according to the World Harmonised Light Vehicle Test Procedure (WLTP). Please visit the Vehicle Certification Agency website for the latest information. Choice of accessories fitted (pre-registration) may affect the official CO₂ figures, car tax and 'on the road' price. Please visit www.vehicle-certification-agency.gov.uk/fcb/wltp.asp for the latest information. Please contact your local Toyota Centre for further information.

The use of the term 'Toyota Accessories' should not be taken to imply that the products on the accessory pages are actually manufactured by the Toyota Motor Corporation or Toyota (GB) PLC. Toyota (GB) PLC is continually updating and changing specifications of accessories and reserves the right to do so at any time without prior notice.

© 2023 by Toyota Motor Europe NV/SA ('TME'). No part of this publication may in any way be reproduced without the prior written approval of Toyota (GB) PLC.



Tovota U



@ToyotaUK

GBNGV-0820B-HX March 2023