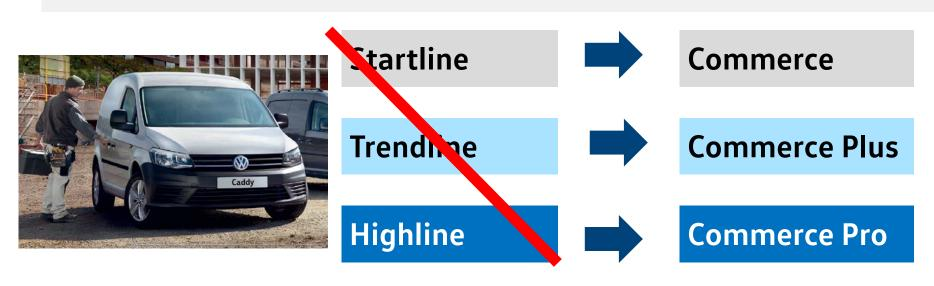


Internal

Commercial Vehicles

Caddy Cargo: three trim levels with new trim names and specification

- Caddy Cargo is the first commercial product based on the new MQB platform.
- To reflect the progression from Caddy 4 to Caddy 5 the new product is now called "Caddy Cargo".
- In addition the product is further differentiated by new trim names to begin a new era, with improved specification, efficiency and capability

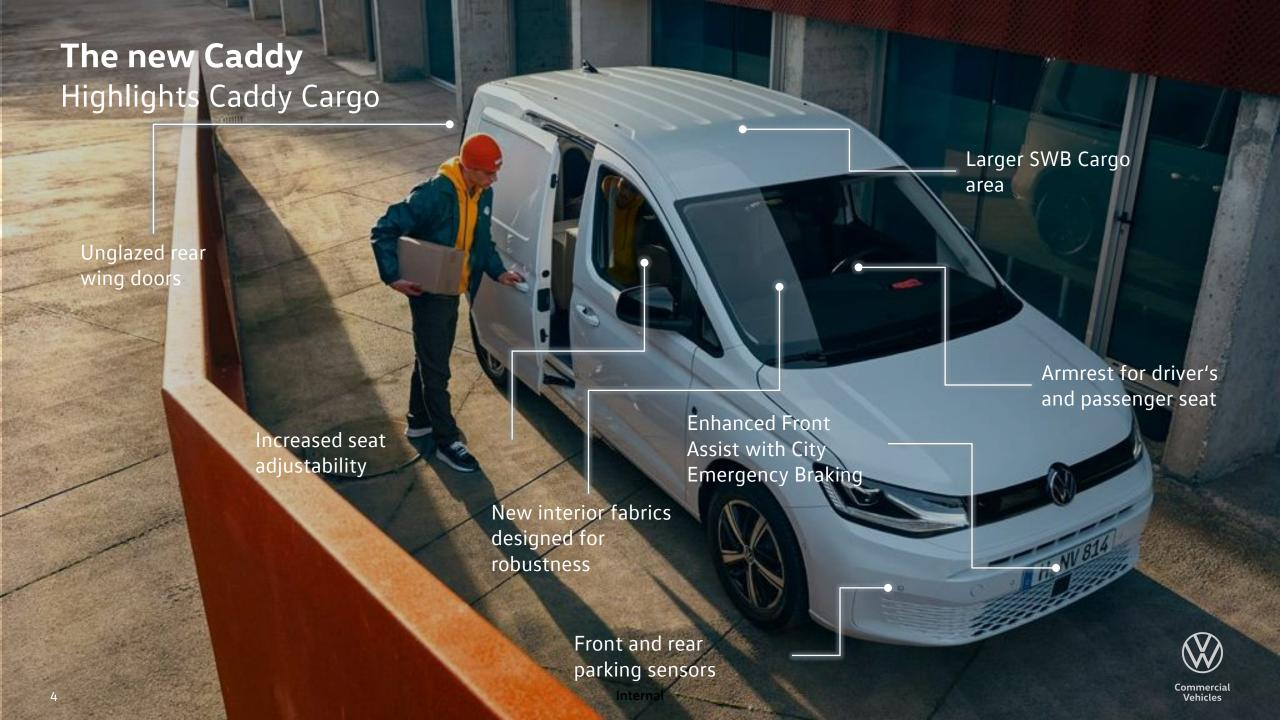




Eg:

"Caddy Cargo Commerce"



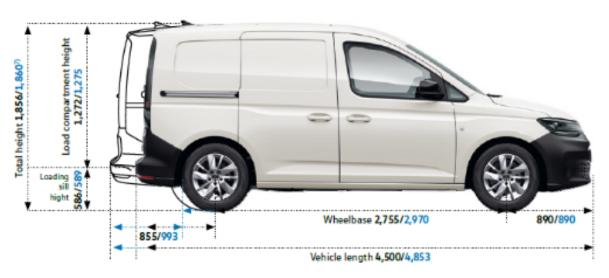


Caddy Cargo

Caddy Cargo Maxi

Dimensions in mm⁴

Technical data



614/1,614	1,230/1,230		
<u> </u>		Loading compartment® with partition on loading floor level 1,797/2,150	

Dimensions ⁶⁾	Caddy Cargo	Caddy Cargo Maxi		
Load compartment				
Volume in m ³	3.1	3.7		
Width x height in mm	1,614 x 1,272	1,614 x 1,275		
Sliding door Width x height in mm	695 ⁸ /703 x 1,096	8368/846 x 1,096		
Rear wing door/tailgate Width x height in mm	1,234 x 1,122/1,130 ⁷⁾	1,234 x 1,122/1,130 ⁷⁾		
Turning circle in mm	11,400	12,100		



	Dimensions	C-dd-/	Codduc	Difference	
	Difficusions	Caddy4 SWB / Maxi	Caddy 5 SWB / Maxi	SWB / Maxi	•Exterior dimensions
	Length (mm)	4.408 / 4.878	4.500 / 4.853	+92 / -25	larger except for
	Width incl. / excl. ext. mirror (mm)	2.065 / 1.793	2.100 / 1.855	+35/+62	height, helping to
Exterior	Height (mm)	1.823	1.818	-5	improve drag co- efficient. Maxi is
	Wheelbase (mm)	2.682 / 3.006	2.755 / 2.970	+73 / -36	25mm shorter than before.
ш	Towing capacity (kg)	1.200-1.500	1.200-1.500	-	
	Roof load (kg)	100	100	-	•SWB: Load
nt	Load compartment length (mm)	1.779 / 2.249	1.797 / 2.150	+18 / -99	dimension larger for
	Load compartment width (mm)	1.556	1.613	+57	length, width &
Пе	Width between wheel arches (mm)	1.170	1.230	+60	height
compartment	Max. height of load compartment (mm)	1.244	1.272 / 1.274	+28 / +30	Maxi: Load dimension larger for
Ē	Sliding door width (mm)	701	700 / 840	-1 / +139	width & height.
8	Sliding door height (mm)	1.097	1.095	-2	
Load	Rear wing doors width (mm)	1.183	1.234	+51	
Lo	Loading sill height (mm)	577	586	+9	
	Load volume (m³)*	3,2/4,2	3,1/3,7	- 0,1 / - 0,5	$\sqrt{\lambda}$

larger except for height, helping to improve drag coefficient. Maxi is 25mm shorter than before. •SWB: Load dimension larger for length, width & height



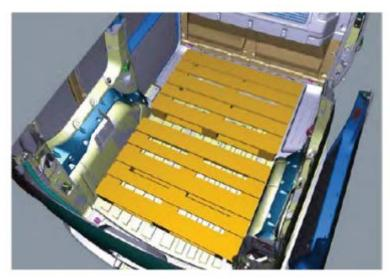
Internal


^{*} New volume measuring method: SAE V6 norm

Loadspace - SWB vs Maxi









SWB can accommodate two euro pallets – widthways or with one lengthways.



Side ways pallet loading for the first time. Width between arches 1,263mm (+60mm)



Unglazed rear doors Standard equipment, bringing Caddy into line with the competitors





Optional rear glazed doors



Caddy 4 vs 5 tech data comparison

	Caddy 4 2.0 TDI 102PS 5- speed manual SWB	Caddy 5 2.0 TDI 102PS 6- speed manual SWB	Difference
Low mpg WLTP	41.5	47.9	+6.4
Medium mpg WLTP	53.3	62.8	+9.5
High mpg WLTP	57.6	68.9	+11.3
Extra High mpg WLTP	44.8	53.3	+8.5
Combined mpg WLTP	49.6	57.6	+8.0
CO2 emissions Combined from g/km WLTP	150	127	-23 (-15%)
Gross Vehicle Weight kg	2161	2220	+59
Axle load limit front / rear kg	1075 / 1230	1130 / 1240	+55/+10
Trailer weight braked 12% / unbraked kg	1500 / 690	1500 / 740	=0/+50
Gross Train Weight kg	3650	3720	+70
Unladen weight kg	1491	1558	+67
Payload kg	670	662	-8

Increased MPG, reduced Co2 emissions meeting latest RDE 2 standard. Reduced running costs.

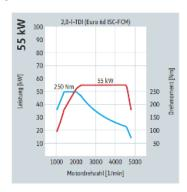
Increased Gross Vehicle Weight, modest payload decrease.

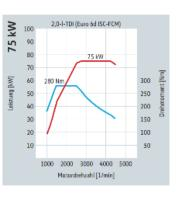


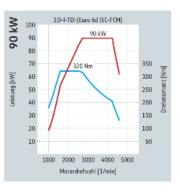
9 Internal

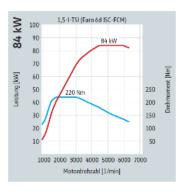
Engines - new engine line-up

Technical information









cylinder deactivation)

- 75Ps engine re-joins the range
- 102Ps manual only
- 122Ps engine replaces 150Ps which is more closely aligned to the market
- 75Ps TDI 102Ps TDI 122Ps TDI 114Ps TSI Turbocharger with variable turbine Engine type Diesel transverse water cooled Diesel transverse water cooled Diesel transverse water cooled geometry (VTG) Injection type Common rail diesel injection Common rail diesel injection Common rail diesel injection Common rail diesel injection **Emission standard** Euro 6d-ISC-FCM (AQ) Euro 6d-ISC-FCM (AQ) Euro 6d-ISC-FCM (AQ) Euro 6d-ISC-FCM (AQ) Number of cylinders 4: in line 4: in line 4: in line 4: in line 1.968 cm3 1.968 cm3 1.968 cm3 1.500 cm³ Cubic capacity Output, PS at rpm 75PS (55W) at 2,250 - 4,500 102PS (75kW) at 2,750 - 4,250 122PS (90kW) at 2,750 - 4,250 114PS (84kW) at 4,500 - 6,000 Torque, max Nm at rpm 250 Nm at 1,375 - 2,000 280 Nm at 1,500 - 2,500 320 Nm at 1,600 - 2,500 220 Nm at 1,750 - 3,000 50 litres 50 litres 50 litres 50 litres Fuel tank capacity 15 litres - includes surface heating AdBlue capacity 15 litres - includes surface heating 15 litres - includes surface heating n/a Diesel particulate Filter Yes Yes n/a Gearbox 6 speed manual 6 speed manual 6 speed manual 6 speed manual Gearbox 2 7 speed dual clutch (DSG) 7 speed dual clutch (DSG) Front wheel drive Yes Yes Yes Yes Alternator 140A 140A 140A 140A 420 A (70 Ah) 420 A (70 Ah) 420 A (70 Ah) 320 A (59 Ah) Battery Other New twin dosing SCR AdBlue system New twin dosing SCR AdBlue system Active Cylinder Technology (Temporary New twin dosing SCR AdBlue system
- New 114Ps petrol engines with Manual & DSG
- Gearboxes each gain one gear-Manual 6 speed & DSG gear 7 speed



10 Internal

Engine / Trim matrix

		Caddy 5	Eng /trans	Commerce	Commerce Plus	Commerce Pro	First Production week
SWB	Diesel	SBAA34	2.0 TDI 55kW / 75PS 6-speed manual	Х			3
		SBAA24	2.0 TDI 75kW / 102PS 6-speed manual	X	X	X	3
		SBAA54	2.0 TDI 90kW / 122PS 6-speed manual		X	X	3
		SBAA55	2.0 TDI 90kW / 122PS 7-speed DSG		X	X	3
		SBAA56	2.0 TDI 90kW / 122PS 6-speed manual 4MOTION	X		X	11
	Petrol	SBAAQ4	1.5 TSI 84kW / 114PS 6-speed manual	X	X		3
		SBAAQ5	1.5 TSI 84kW / 114PS 7-speed DSG			Х	3
							T
Maxi	Diesel	SBHA24	2.0 TDI 75kW / 102PS 6-speed manual	X	X	X	3
		SBHA55	2.0 TDI 90kW / 122PS 7-speed DSG		X	X	3
		SBHA54	2.0 TDI 90kW / 122PS 6-speed manual			X	3
		SBHA59	2.0 TDI 90kW / 122PS 6-speed manual 4MOTION	X		X	11
	Petrol	SBHAQ4	1.5 TSI 84kW / 114PS 6-speed manual	X			3

X = wheelbase / trim / transmission combination included in range. Kombi specification and timing to be confirmed



The new Caddy 5 Trim highlights

Commerce

From £17,800 + VAT RRP Basic

- City Emergency braking
- Cruise control including speed limiter
- Airbag on driver and front passenger side
- Emergency call system eCall
- Seat occupied recognition for front seats
- Partition without window
- Single door (sliding), SWB, twin for Maxi)
- Rubber floor covering in cab
- Rear wing doors without window aperture
- Exterior mirrors, electrically adjustable
- Electric parking brake with Auto Hold function
- 6 lashing rings in load compartment
- 16" steel wheels (silver)
- H7 headlamps
- Standard bumpers, grained plastic
- Multi-function steering wheel PU
- Multi-function display/on-board computer
- Tyre mobility kit

Commerce Plus

in addition to Commerce +£1,475

- Body coloured bumpers
- Electronically controlled air conditioning system
- Parking sensors rear
- Multi-function steering wheel Leather
- Leather gearshift knob/handle
- Seat squab inclination and depth adjustment on driver seat
- Driver seat armrest
- Power-adjustable lumbar support for driver front seat
- Vanity mirrors in sun visors

Commerce Pro

in addition to Commerce Plus + £1,850

- 16"x 6.5J "Wien" Silver alloy wheels
- Locking wheel bolts
- Windshield in heat-insulating glass, heated
- Exterior mirrors, power folding, body colour
- Anti-theft alarm system, interior monitoring, backup horn, and towing protection
- Parking sensors front and rear
- LED rear combination lights
- "Discover Media" satellite navigation
- Preparation for We Connect and We Connect
 Plus

New standard equipment in green Changed equipment in blue



The new Caddy 5 Trim walk

Commerce

Commerce Plus

Commerce Pro



















New lighting

Headlights

- H7 bulbs for main and dip beams





LED headlights - optional

Tail lights

- Standard on Commerce & Commerce Plus



LED tail lights

standard on CommercePro





The new Caddy 5 Colour & Trim



